

November 13, 2023

The 2nd Quarter of FY2023 (Ended September 30, 2023) Financial Results Briefing

LOGISTEED, Ltd.

2Q of FY2023 Financial Results

- **■** Overview
- Breakdown by Group
- Detail of Variations for Revenues/Adjusted Operating Income
- **■** Overseas Results by Region
- <Reference> Results by Business Category
- **■** Topics

(Reinforce/Expand Overseas Business, Evolve Smart Logistics, Transportation DX(SSCV), Solidify ESG Management Base, Others)





(Unit: 100 million ven. rounded off to the nearest integer. < > profit ratios (%).)

		(0111	iit. 100 million yen, rounded on to the hearest integer. < > profit ratios (%).)					
	FY2022 1H		FY2023					
			1H					
	Results		Results		YoY			
					%	Change		
Revenues		4,120		3,909	95%	-211		
Adjusted operating income	<5.8>	239.1	<5.6>	217.1	91%	-22.0		
EBIT (Earnings before interest and taxes)	<6.0>	247.9	<5.5>	216.0	87%	-31.8		
Net income attributable to stockholders of the parent company	<3.7>	150.9	<2.7>	104.0	69%	-46.9		



1H of FY2023 Results (Breakdown by Group)

(Unit: 100 million yen, rounded off to nearest integer. < >: composition ratio (%). (): year-on-year change)

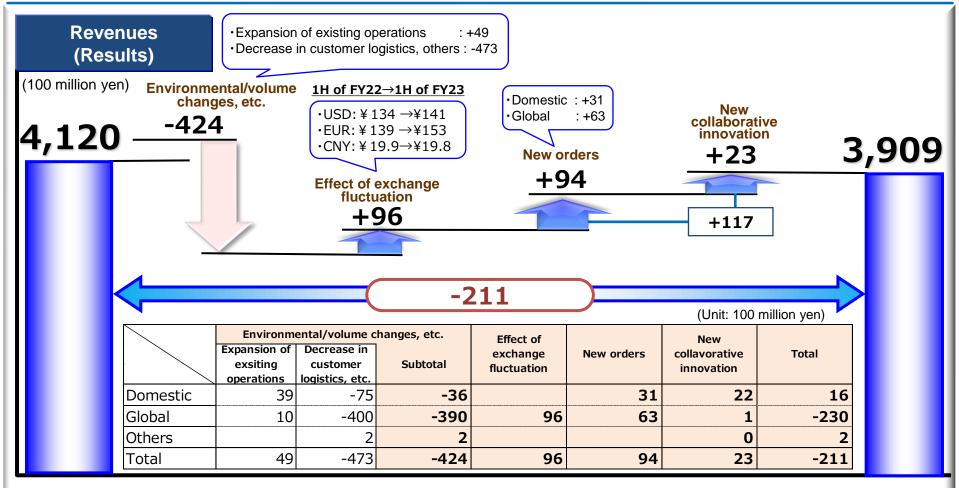
			Revenues	· .	Adjusted operating income		
			1H		YoY	1H	YoY
Organic	Domestic logistics		<51>	1,818	100%	83.0	100% 78%
		Overseas	<41>	1,455	91%	94.2	91%
	Glabal logistics	Allocated to domestic ccompanies (freight forwarding and others)	<5>	181	67%	13.4	100%
	logistics	Subtotal	<46>	1,636	88%	107.6	76% 92%
	Others(logistics-related businesses, etc.)		<2>	82	105%	11.1	146%
	Total		<100>	3,537	94%	201.6	89% 87%
Vantec	Domestic logistics		<78>	311	108%	18.7	174%
	Global logistics (overseas)		<22>	90	103%	0.9	60%
Group	Total		<100>	402	107%	19.5	129% 160%
Consolidated adjustiment/amortization of customer-related intangible assets of VANTEC Group, etc.		ı	-29	(-6)	-4.1	(-0.3)	
	Domestic logistics		<54>	2,113	101%	96.6	104% 86%
	Glabal logistics	Overseas	<40>	1,544	92%	96.0	91%
Total		Allocated to domestic ccompanies (freight forwarding and others)	<5>	179	67%	13.4	100%
Total		Subtotal	44%	1,723	88%	50% 109.4	75 % 92%
	Others(logistics-related businesses, etc.)		<2>	73	103%	11.1	146%
			<100>	3,909	95%	217.1	91%

Indicates a ratio of Global logistics.

indicates year-on-year changes excluding the effect of changes in company-wide cost allocation rates.

#1H of FY2023 Results (Detail of Variations for Revenues) LOGISTEED

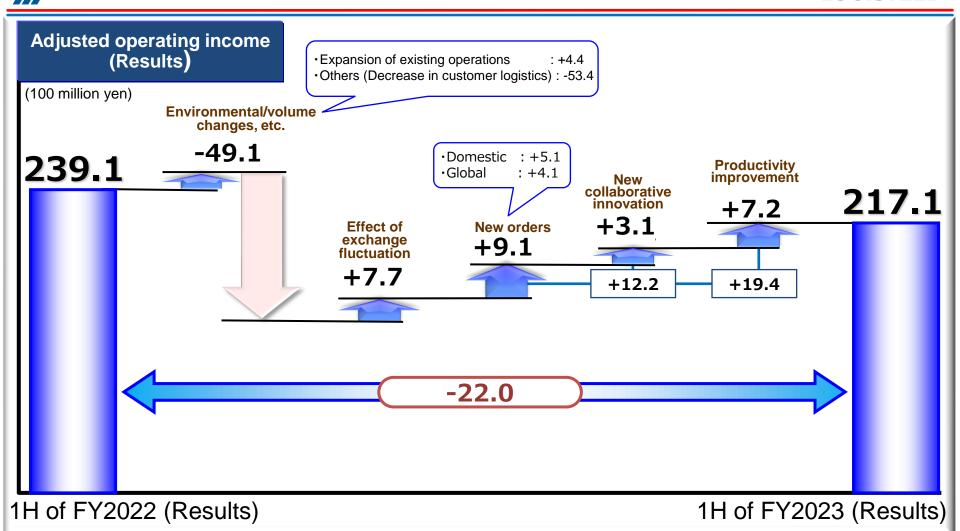




1H of FY2022 (Results)

1H of FY2023 (Results)

1H of FY2023 Results (Detail of Variations for Adjusted Operating Income) LOGISTEED





1H of FY2023 Results (Overseas Results by Region)

(Unit: 100 million yen, rounded off to the nearest integer. < >:profit ratio(%), ():year-on-year change)

		Revenues		Adjusted operating income			
	FY2022	FY2	023	FY2022	FY2023		
	1H	1H	YoY	1H	1H	YoY	
North America	425	412	97%	20.6	28.7	139%	
Europe ^{**1}	580	661	114%	48.9	51.3	84% 105%	
Asia ^{**2}	373	286	77%	23.1	16.9	62% 73%	
China	308	186	60%	16.8	5.8	23% 34%	
Consolidated adjustment, etc.	-1	-1	(-0) 100 million yen	-3.9	-6.7	(-2.8)	
Total	1,685	1,544	92%	<6.3%> 105.5	<6.2%> 96.0	74% 91%	

^{*1} Including Turkey. *2 Including Oceania and others.

indicates year-on-year changes excluding the effect of changes in company-wide cost allocation rates.

Reference

Results by Business Category (Estimated)

(Unit: 100 million ven)

		1H of FY2022 (Results)				1H of FY2023 (Results)			
		Revenues	Adjusted operating income	Adjusted operating margin		Revenues	Adjusted operating income	Adjusted operating margin	
	Domestic	1,833	107.6	5.9%	(5.9%)	1,823	85.2	4.7%	(6.0%)
	Overseas	617	47.4	7.7%	(8.0%)	744	52.1	7.0%	(6.0%)
3PL		2,450	155.0	6.3%	(6.4%)	2,566	137.3	5.4%	(6.0%)
	Domestic	265	12.9	4.9%	(5.7%)	176	12.8	7.3%	(6.5%)
	Overseas	710	43.8	6.2%	(6.3%)	395	17.5	4.4%	(3.7%)
f	Freight orwarding	976	56.7	5.8%	(6.2%)	571	30.3	5.3%	(4.6%)
	Domestic	271	5.8	2.1%	(3.7%)	297	13.8	4.6%	(4.9%)
	Overseas	355	13.6	3.8%	(3.9%)	405	24.2	6.0%	(5.2%)
Automobile		626	19.4	3.1%	(3.8%)	702	38.0	5.4%	(5.0%)
Oth	ner services	69	8.0	11.5%	(11.5%)	71	11.4	16.1%	(15.4%)
	Total	4,120	239.1	5.8%		3,909	217.1	5.6%	

^{*():} Excluding amortization of customer-related intangible assets. (Excluding the effect of changes in company-wide cost allocation rates in 1H of FY2023.)

Topics: Reinforce/Expand Overseas Business, Evolve Smart Logistics LOGISTEED

Promote global DX originating from Asia

■ Established a new logistics system development company* in Malaysia

- · Name: LOGISTEED Solutions Asia-Pacific Sdn. Bhd.
- · Address: Bangui, Selangor, Malaysia
- ·Business description:
- (1) Information system development and consulting
- (2) Development and sales of packaged software
- (3) Contract information processing and computer system operation, etc.
- ·Start of operation: Early in January 2024 (plan)
- * Established as a subsidiary of LOGISTEED Solutions, Ltd., our logistics system development subsidiary

< Key roles>

- Promote DX at overseas group companies <introduction/ maintenance>
 (Automation and labor-saving, global core system, etc.)
- ·Enhance IT governance and information security
- Offshore development (measures against country risk)

Expand topline and strengthen governance through promotion of DX overseas



New company in Malaysia
Existing sites of LOGISTEED Solutions (including representative offices)

Co-awarded "Technical Packaging Award" and "Large/Heavy Goods Packaging Category Award" at Japan Packaging Contest 2023 (August 2023)

- Change from wooden box for elevator parts to cardboards: Won the Technical Packaging Award
- Special wooden boxes for each product ⇒ Developed shared cardboard packaging materials

■ Improvement effect

- Reduced CO₂ emissions from procurement through disposal of packaging materials by 43%
- Reduced labor-hours for packaging by 50%
- ·Reduced labor-hours for disposal by 20%

■ Transportation box for reagent exchange robots: Won the Large/Heavy Goods Packaging Category Award

· Developed a transportation box with ramp using reinforced cardboards

■ Improvement effect

- Reduced CO₂ emissions from procurement through disposal of materials by 90%
- Reduced labor-hours for unpacking by 50%

Before



Wooden box
Required to assemble ramp (ramp is packed separately)



After



 Reinforced cardboards
 No need to assemble ramp (built-in ramp)



Topics: Transportation DX (SSCV), Solidify ESG Management Base

LOGISTEED

SSCV-Smart: Added "3 new functions" (October 2023)

■ Support safe and secure operation to deal with "2024 issue"

<Features of new functions>

- ·Link the following three functions of "SUGULOGI*" with SSCV-Smart
- ·Support operational efficiency of both managers and drivers

(1) Navigation system for trucks

 Start navigation without entering destination address through linkage with "Loading/Unloading Information" in SSCV-Smart



(2) Pick-up and delivery destination records

- Display aggregated data including facility information, delivery rules, etc.
- Improve transportation efficiency through drivers' information exchange function



(3) Movement management

- ·Display drivers' location information on the map
- Optimize work instructions by identifying each driver's movement



* "SUGULOGI" is a service provided by Geo Technologies, Inc. to digitize communication between managers and drivers.

SSCV-Safety: Received the Good Design Award (October 2023)

■ Recognized for solutions designed to contribute to improvement in transportation safety with the aim of "zero accidents"

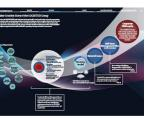




Issued Integrated Report 2023 (September 2023)

Toward New Dimensions
LOGISTEED

 Under a strong partnership and a new corporate name, demonstrate initiatives to achieve our vision



Value Creation Story



Employee Roundtable Discussion

The 38th National Forklift Driving Competition (September 2023)

Our Group's forklift operators won in General Division (won the first prize for three consecutive years)





· General division

Winner: Mr. Nakano 5th: Mr. Suzuki

The 55th National Truck Driver Contest (October 2023)

Our Group's drivers won in 4-ton and Trailer Divisions



·4-ton division 2nd: Mr. Yokoi

3rd: Mr. Takanozawa



•Trailer division
3rd: Mr. Fukuda

5th: Mr. Arai

 Japan Tracking Association Chairman's special award Mr. Honda



November 13, 2023

The 2nd Quarter of FY2023 (Ended September 30, 2023) Financial Results Briefing

LOGISTEED, Ltd.

